

Madison School Scorecard - 2019-2020

September, 2019

ACHIEVEMENT TARGETS

PROGRESS RESULTS



= Some Progress

Reading: We will increase the percent of proficient students in grades K-6 from:

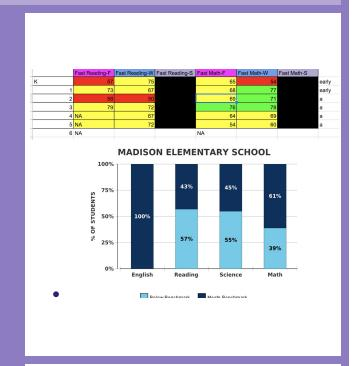
- 80.00% in May 2019 to 85% in May 2020 (k-5) as measured by spring FAST reading.
- 41% in April 2019 to 51% in April 2020 (3-6) as measured by the ACT Aspire Reading assessment.
- 70% in April 2019 to 76% in April 2020 (3-6) as measured by the ACT Aspire English assessment.

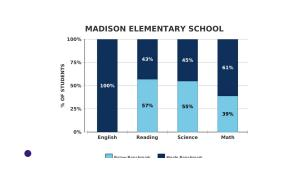
Math: We will increase the percent of proficient students in grades K-6 from:

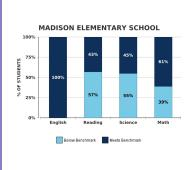
- 65% in May 2019 to 70% in May of 2020 as measured by the spring FAST math (K-5).
- 60% in April 2019 to 65% in April 2020 as measured by ACT Aspire Math Assessment (grades 3-6).

Science: We will increase the percent of proficient students in grades 3-6 from:

41% in April 2019 to 46% in April 2020 as measured by ACT Aspire Science Assessment.









Muscatine Community School District Madison School Score Card - 2019-2020

ACHIEVEMENT TARGETS PROGRESS RESULTS Progress Key: \bigcirc = Completed \bigcirc = Significant Progress \bigcirc = Steady Progress = Some Progress 96% tier 3 August tier 2 46 September 97% Attendance: Kindergarten 9 October We will maintain a monthly building 5th grade November average of 96% as measured by December 95.00% monthly attendance data. January 94% We will maintain 25 or fewer 94% February students in 2019-20 on our chronic March as of March 12 attendance list as monitored through weekly student success April team meetings. May We will decrease our chronic attendance from 12.2% to 8% in 1st https://docs.google.com/spreadsheets/d/1RozCk grade, 8% in kindergarten, and 10.8% to 8% in 5th grade. NnY 7JR54ClW8jCaurv DhNT30k4RY1Ytwhsnk/e dit#gid=1934184702 Goal: Focus on Career Pathways and Development of Engaged Future Community Leaders Family Involvement: We will connect with 90% of our Kindergarten Madison families in a Muskie visit between August 1st and October 1st. 1st grade 2nd grade 95 3rd grade 92 4th grade 78 5th grade 94 93 6th grade 91% total Culture and Climate: We will log 135 or fewer office referrals 150 (3-12-20) during the 2019-2020 school year, as measured by PowerSchool log entries.